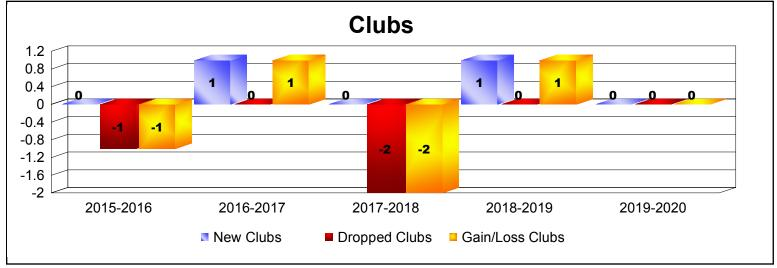
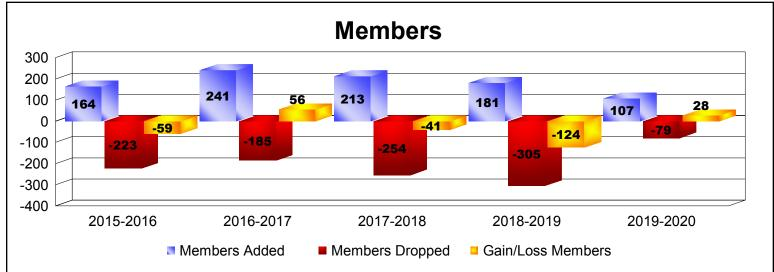
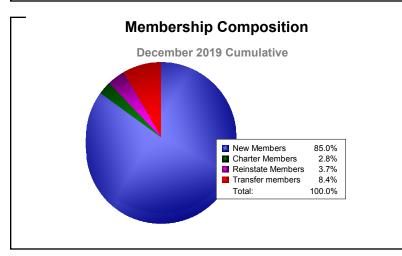
District 33 K

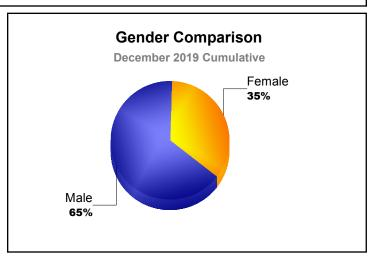
As of December 2019 Cumulative

Year	New Clubs	Dropped Clubs	Gain/ Loss Clubs	New Members	Charter Members	Reinstate Members	Transfer Members	Total Member Added	Total Members Dropped	Gain/ Loss Members
2015-2016	0	-1	-1	151	0	5	8	164	-223	-59
2016-2017	1	0	1	196	22	11	12	241	-185	56
2017-2018	0	-2	-2	185	2	15	11	213	-254	-41
2018-2019	1	0	1	144	23	6	8	181	-305	-124
2019-2020	0	0	0	91	3	4	9	107	-79	28
Average	0	-1	0	153	10	8	10	181	-209	-28









MBR0065 Page 1 of 1 1/6/2020 4:31:52AM